Hanno: experimental investigation of Gyoki impacting on the human heart rate variability and the autonomic nervous system



Ken Ki Dan Hanno

Based on the method "Sei Ki Soho" by founder AKINOBU KISHI sensei and its continuation by KYOKO KISHI sensei

Hanno: experimental investigation of Gyoki impacting on the human heart rate variability and the autonomic nervous system

Vidan Damljanovic and Oliver Faehnle

KenKiDan Seiki Dojo, Hauptstrasse 34,9434 Au, Switzerland, vidanseiki@gmail.com olifaehnle@gmail.com

ABSTRACT

This paper reports on an analysis of body response processes to empty minded gyoki skin contacting by applying methods from experimental physics. To that aim, measuring techniques are being evaluated testing their applicability to eventually enable an in situ, in process monitoring of human body's response processes to gyoki touch, causing self-healing by bio intelligence. Heart rate variability (HRV) testing method of the autonomic nervous system has been tested as a measure of body's stress level and its ability to recover. It was demonstrated that HRV testing is capable of measuring differences in body response to gyoki and non-gyoki touch.

Key words: gyoki, Seiki, Shiatsu, bio-intelligence, resonance, heart rate variability HRV, autonomic nervous system ANS, manual therapy

1. INTRODUCTION

In contrary to newborn reptiles, mammals are born without any egg shell protection with survival completely depending on parental support, protection and body contact. Hence, touching each other belongs to our most important ways of communicating, supporting and healing.

While being in touch with each other, we communicate on a non-cognitive yet direct body level, allowing us to feel one others state of mind and intentions ranging from love to aggression. Therefore, mutual touch initiates communication between two beings enabling the initiation of self-healing processes by bio intelligence without medication.

Consequently, throughout history, various cultures developed independently methods applying human touch for diagnosis and treatment purposes of injured or ill human beings, e.g. the Chinese massage method Tui Na [1] or the Japanese massage method Anma [2, 3] and Shiatsu [4, 5, 6].

Originating from the Japanese method of Shiatsu, Seiki is an independent method of treatment that Akinobu Kishi sensei for more than 30 years practiced and constantly evolved until his death and which is continued by his wife Kyoko Kishi sensei ever since [7,8, 9].

Enabling the emergence of self-healing body energy activated by human touch, Seiki brings out the essence of Shiatsu: authentic gyoki touch in absolute presence and easy being (empty minded gyoki contacting the proband with a «breathing hand» [8, 9]); to view human nature and all things as they really are. Therefore, Seiki has for all manual therapist and shiatsu students a deeper meaning.

While Seiki specialists know exactly how to apply gyoki touch resonancing with patient's body and stimulating self-healing processes, little is known about body processes initiating and controlling self-healing by bio intelligence.

This paper reports on experimental analyses of human touch activated self-healing body energy applying the *hanno* design of experiments (see below) evaluating a.o. infrared screening [10] and heart rate variability (HRV) testing [11, 12, 13, 14, 15].

2. HANNO METHOD

Within a current Swiss research project, called "hanno" (derived from an ancient strategy in Japanese sword fencing), the process of gyoki touch induced self-healing is being analyzed experimentally focusing on the initial body response while being in resonance with therapists gyoki touch.

To that aim, different measuring technologies are being evaluated to enable the observation of the effects caused by gyoki touch.

The body response to gyoki touch can be distinguished into three sub-processes:

- a) "contacting" two bodies by skin contact through a resonancing gyoki touch,
- b) "communicating" i.e. the transportation of informations from the gyoki contact zone to the injured body parts by using endogenous systems, e.g. lymphes, nerves, blood circulation and Ki energy flow [16] and
- c) "computing" by initiating self-healing processes at injured body parts.

Within *hanno* [17], evaluation methods of experimental physics are being applied at the KenKiDan Seiki Dojo in Au, Switzerland, relying on deterministic design of experiments [18] to analyze the process window of gyoki initiated healing processes.

For the evaluation of a certain measuring technology under test, two sets of experiments are being carried out:

- 1. in a first series of tests, a professional seiki therapist is applying gyoki touch to both patients and persons without any health problems;
- 2. in the second series of tests, an ordinary person is touching selected probands generating experimental reference data without gyoki being applied.

The results obtained by both series of experiments are subsequently compared to provide objective evidence of the effects caused by gyoki touch.

3 HANNO TESTING INFRARED SCREENING

In a first set of *hanno* experiments, a gyoki touch induced rise of local body temperature at injured body parts has been verified experimentally [17]. Infrared screening [10] was used comparing levels of local body temperature before and directly after gyoki contact, which was not applied at the injured body part directly but at another place at probands body (see Fig.1, Fig.2 and Fig.3).

Applied by a professional seiki therapist, gyoki typically causes an increase of about 2 degrees Celsius at injured body parts, whereas no rise in temperature was detected if an ordinary person is applying touch. The detected temperature rise is a strong indication that seiki causes a local increase in blood circulation enabling self-healing.




Fig.1 Measuring principle applying an infrared camera to monitor probands temperature distribution of the body part under test: in this case the hands of the seiki therapist Mr. Damljanovic.

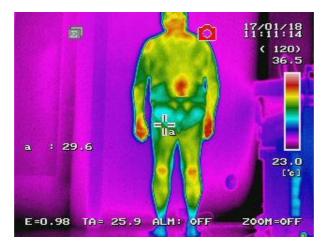


Fig.2 Patient-a (back pain problems) before gyoki touch featuring $31.30\,^{\circ}$ C in the upper back area



Fig.3 Patient-a after 2 minutes of gyoki contacting, featuring $32.98\,^{\circ}$ C in the upper back area: An increase of $1.7\,^{\circ}$ C body temperature.

4 HANNO TESTING HEART RATE VARIABILITY (HRV)

Empowered by our heart beating, humans autonomic nervous system (ANS) unconsciously controls all vital body functions ranging from blood circulation to organs regulations and information transporting systems such as lymphes, nerves and Ki energy flow [16]. Hence it is no surprise that heart beat's frequency spectrum and amplitudes are a measure for health, stress level and energy available for regeneration.

Therefore, *hanno* experiments have been conducted, analyzing heart rate variability (HRV) [11, 12, 13, 14, 15] for its applicability to monitor gyoki impacting on ANS.

HRV is the physiological phenomenon of variation in the time interval between heartbeats. It is measured by the variation in the beat-to-beat interval dynamics of interactions of the sympathetic and parasympathetic parts of the ANS [11, 19], thus representing a measure of stress level and the capability to recover.

For the *hanno* experiments carried out, a commercially available HRV analysis software, called ansanalysis, has been used [20,21].

All illustrated parameters are calculated mathematically on the basis of the heart rate variability; and the applied mathematic formulas were standardized in 1996 by an American and European task force [22].

Fig.4 shows a typical HRV measurement result conducted by the ans-analysis software. Next to the resting pulse rate (HR), the measured values of the sympathetic nervous system (SI) is displayed representing stress level. On the right side the value of the parasympathetic nervous system (RMSSD) is shown: higher values indicate an increased parasympathetic nervous system activity and thus a higher ability for self-regulation.

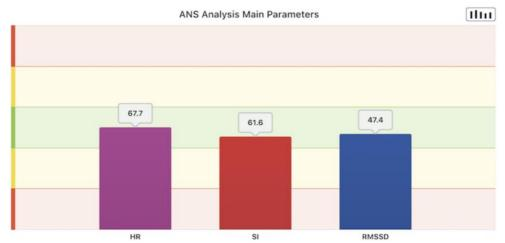


Fig.4 A typical HRV measurement result applying ans-analysis software tool: *HR*: heart rate at which the HRV values are been measured; *SI*: stress index, reflects sympathetic activity; *RMSSD*: the square root of the root mean square of the sum of all differences between successive interval between two heartbeats intervals (higher values indicate increased parasympathetic activity and therefore an higher ability for self-regulation).

Hanno tests were carried out in two series of experiments (see chapter2) applying ans-analysis equipment and software. All tests were conducted in the KenKiDan Seiki Dojo, Au, Switzerland. Various patients and probands were tested.

Prior to testing, patients and probands were sitting in a quiet situation for about 10 minutes without any disturbance and without measuring HRV. Subsequently, two HRV measurements were conducted: first the initial situation was documented without touching the test person. Afterwards proband was touched for about 1 minute and then again HRV was measured. Both HRV measurements were performed within about 10 minutes time and analyzed using the ans-analysis software tool.

<u>In a first series of experiments</u>, patients suffering from rheumatism and sciatic pain syndrome have been treated by professional gyoki touch.

If gyoki touch is being applied by a professional Seiki therapist, gyoki touch causes the body stress index (SI) to decrease and at the same time patient's capability for regulation (RMSSD) to increase. In the following, two representative examples are given.

With heart frequency staying almost at the same level, gyoki touch reduced the stress level of patient-b, suffering from rheumatism, by 85% (from 394.7 to 58.5). At the same time his ability to self-regulation increased by 4.2% (from 13.7 up to 14.3) (see Fig.5).

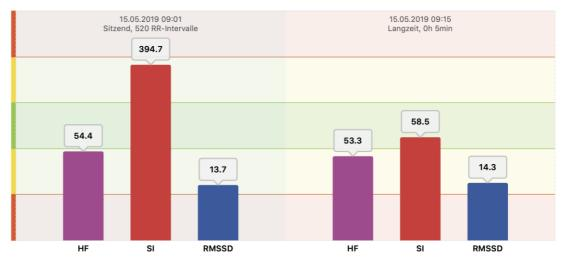


Fig.5 Applying gyoki to patient-b, suffering from rheumatism. SI reduced by 85% (from 394.7 to 58.5) and at the same time his ability to self-regulate increased by 4.2% (from 13.7 up to 14.3). Please note that both measurements where recorded within 14 minutes time.

Fig.6 shows the result of professional gyoki touch being applied to patient-c, suffering from a sciatic pain syndrome. In this case, two subsequent gyoki treatments have been applied. The first one within 10 minutes after recording the starting situation and subsequently a second gyoki touch after 6 days, demonstrating that gyoki touch generates longer lasting improvements. Patient-c's stress level was reduced by 79.5% (from 281.9 to 57.8). At the same time her ability to self-regulation increased slightly by 6.6% (from 12 up to 12.8). Please note that the heart frequency remained at the same level while the first two measurements were conducted (which were recorded within 10 minutes) while it dropped to a lower level after 6 days when the final gyoki touch was applied.

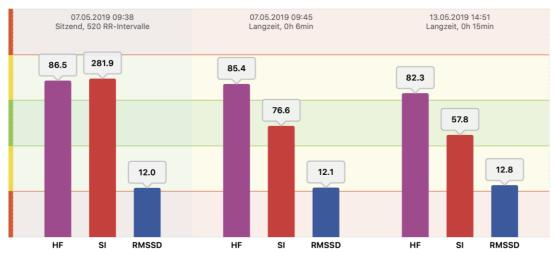


Fig.6 Applying gyoki to patient-c, suffering from a sciatic pain syndrome. SI level was reduced by 79.5% (from 281.9 to 57.8). At the same time her ability to self-regulation increased by 6.6% (from 12 up to 12.8). Please note that after both gyoki touch, SI decreased and RMSSD increased.

<u>In a second series of experiments</u>, healthy probands have been exposed to a series of touches carried out by both a professional Seiki therapist applying gyoki and by an ordinary person applying a non-gyoki touch. Various experiments have been conducted; in the following two representative examples are presented.

Proband-O was firstly touched by an ordinary person. This caused the stress level to decrease by 79.5 % (from 170.9 to 35.3) while his ability to self-regulation decreased as well by 24.1% (from 23.2 to 17.6). Subsequently, a professional Seiki therapist applied a gyoki touch. This caused the stress level to decrease further by another 55.8 % (from 35.3 to 15.6); this time, his ability to self-regulation increased by 32.5% (from 17.6 to 26.1). The results are summarized in Fig.7.

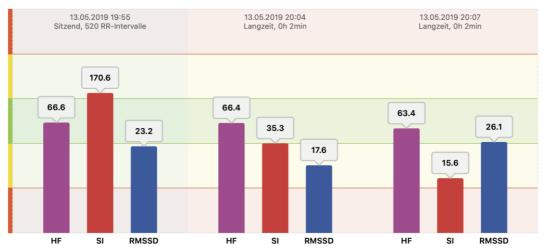


Fig.7 Proband-O was firstly touched by an ordinary person. This caused the stress level to decrease by 79.5 % (from 170.9 to 35.3) while his ability to self-regulation decreased as well by 24.1% (from 23.2 to 17.6). Subsequently, a professional Seiki therapist applied a gyoki touch. This caused the stress level to decrease further by another 55.8 % (from 35.3 to 15.6); this time, his ability to self-regulation increased by 32.5% (from 17.6 to 26.1). Please note that all three tests were conducted within 20 minutes time with heart frequency slightly decreasing (4.8%).

Vice versa, proband-M was firstly touched by Mr. Damljanovic applying professional gyoki and subsequently by an ordinary person (proband-d) with a non-gyoki touch.

The first gyoki touch caused the stress level to decrease by 83.5 % (from 67.1 to 11.1) while his ability to self-regulation increased by 34.6% (from 24.5 to 37.5). Subsequently, an ordinary person, touched proband-M causing his stress level to increase by 51.5 % (from 11.1 to 22.9) and his ability to self-regulation to decrease by 47.2% (from 37.5 to 19.8). The results are summarized in Fig.8.

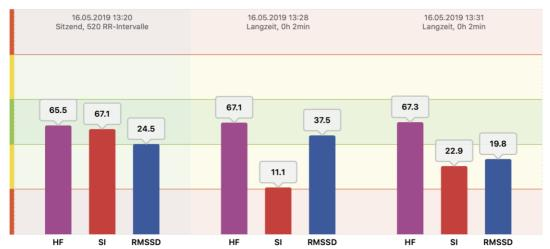


Fig.8 The first gyoki touch caused the stress level to decrease by 83.5 % (from 67.1 to 11.1) while his ability to self-regulation increased by 34.6% (from 24.5 to 37.5). Subsequently, an ordinary person touched proband-M causing his stress level to increase by 51.5 % (from 11.1 to 22.9) and his ability to self-regulation to decrease by 47.2% (from 37.5 to 19.8). The results are summarized in Fig.8. Please note that all three tests were conducted within 12 minutes time with heart frequency slightly increasing (2.6%).

5 CONCLUSIONS

This paper reports on progress of a swiss research project called hanno within which the body response processes to gyoki are under investigation. Hereby, body response to gyoki are being distinguished into three sub-processes: "contacting" (two bodies by skin contact through a resonancing gyoki touch), "communicating" (i.e. the transportation of informations from the gyoki contact zone to the injured body parts by using endogenous systems, e.g. lymphes, nerves, blood circulation and Ki energy flow) and "computing" (initiating self-healing processes at injured body parts).

Along that trail, methods from experimental physics are being applied to analyze the differences in body reactions to gyoki touch in comparison to ordinary touch. To that aim, various measuring techniques are being evaluated testing their applicability to eventually enable an *in situ*, *in process* monitoring of human body's response processes to gyoki touch, causing self-healing by bio intelligence.

In a first set of experiments, we presented evidence for the rise of local body temperature at injured body parts induced by human gyoki touch. Subsequently, hanno method was applied to analyze the heart rate variability (HRV) testing method of the autonomic nervous system as a measure of body's stress level and its ability to recover, i.e. to start self-healing processes. It was demonstrated that HRV testing is capable of measuring differences in body response to gyoki and non-gyoki touch. While both cause humans' stress levels to decrease, only gyoki is capable of causing a substantially increase in body's ability to recover. From the hanno experiments conducted so far, there is a strong indication that gyoki has a significantly greater impact on the ability to recover in healthy probands (typically > 30%) than in ill ones (typically >5%). This can probably be attributed to the fact that sick bodies are already burdened with healing processes.

In conclusion, within the hanno project significant evidence in gyoki initiating and supporting self healing processes have been found. So far, two testing techniques have been identified: HRV testing capable of monitoring gyoki touch impacting on the autonimic nervous system, and infrared screening sensing the initiation of self healing processes at injured body parts.

Progress has been made, which will allow further research into a better understanding of the functional principles of gyoki touch, where mutual contact between therapist and patient directly initiates and supports self-healing processes and merges lightness, stability and pain regulation into a greater whole.

6. ACKNOWLEDGEMENTS

The authors want to express their sincere gratitude to Akinobu Kishi sensei and Kyoko Kishi sensei for invaluable guidance and training of Vidan towards Seiki.

7. REFERENCES

- (1) M. Yang, Y. Feng, H. Pei, et al., "Effectiveness of Chinese massage therapy (Tui Na) for chronic low back pain: study protocol for a randomized controlled trial", Trials 15, 418 (2014) doi:10.1186/1745-6215-15-418
- (2) N.Donoyama, T.Munakata and M.Shibasaki, "Effects of Anma therapy (traditional Japanese massage) on body and mind", Journal of Bodywork and Movement Therapies, Volume 14, Issue 1, 2010, Pages 55-64, https://doi.org/10.1016/j.jbmt.2008.06.007
- (3) N.Donoyama, S.Suoh and N.Ohkoshi, "Effectiveness of Anma massage therapy in alleviating physical symptoms in outpatients with Parkinson's disease: A before-after study", Complementary Therapies in Clinical Practice, Volume 20, Issue 4, November 2014, Pages 251-261, https://doi.org/10.1016/j.ctcp.2014.07.010
- (4) N.Robinson, A.Lorenc and X.Liao, "The evidence for Shiatsu: A systematic review of Shiatsu and acupressure", BMC Complementary and Alternative Medicine 11: 88, 2011
- (5) L.Brady, K.Henry, J.Luth and Casper-Bruett, "The effects of Shiatsu on lower back pain", J Holistic Nurs 19: 57-70, 2001
- (6) Klaus Metzner, "Shiatsu Heilsame Berührung", Jungfermannsche Verlagsbuchhandlung, Paderborn 2004, ISBN 3-87387-579-9
- (7) F.Copers, "The Practice of Seiki A Guide for Seiki Practitioners", http://seiki-be.blogspot.com/p/sei-ki-life-in-resonance-secret-art-of.html
- (8) Akinobu Kishi and Alice Whieldon, "Sei-Ki: life in resonance, the secret art of shiatsu", ISBN 978-1-84819-042-9. 2011
- (9) Kyoko Kishi, "Sei-Ki, the message of Akinobu Kishi", KITAMURA Co.Ltd., 692127-0003, 2014
- (10) E.Ring, "The historical development of thermal imaging in medicine", Rheumatology (Oxford) 43: 800-802, 2004
- (11) G.Valenza, L.Citi, J.Saul, and R.Barbieri, "Measures of sympathetic and parasympathetic autonomic outflow from heartbeat dynamics", Journal of Applied Physiology (05), 2018, https://doi.org/10.1152/japplphysiol.00842.2017
- (12) V.Goessl, J.Curtiss and S.Hofmann, "The effect of heart rate variability biofeedback training on stress and anxiety: a meta-analysis". Psychological Medicine. 47 (15), 2017, 2578–2586. doi:10.1017/S0033291717001003. hdl:2144/26911. ISSN 1469-8978. PMID 28478782.
- (13) Appelhans, M.Bradley, Luecken, J.Linda, "Heart Rate Variability as an Index of Regulated Emotional Responding". Review of General Psychology. 10 (3): 229–240, 2006, doi:10.1037/1089-2680.10.3.229. ISSN 1089-2680.
- (14) J.Sztajzel, "Heart rate variability: a noninvasive electrocardiographic method to measure the autonomic nervous system", Swiss medical weekly journal, 2004
- (15) N.Cyr, M.Dickens, and L.Romero, "Heart Rate and Heart-Rate Variability Responses to Acute and Chronic Stress in a Wild-Caught Passerine Bird", Physiological and Biochemical Zoology, 2009, 82:4, 332-344
- (16) D.Yu, Z.Shuanli, X.Peng and D.Hai, "Ration of Qi with Modern Essential on Traditional Chinese Medicine Qi: Qi Set, Qi Element". Journal of Mathematical Medicine. 16 (4), 2003

- (17) V.Damljanovic, O.Faehnle, "Experimental Analysis of Human Touch Activated Self-healing Body Energy: Gyoki Body Resonancing", Altern Integr Med 7: 270, 2018 doi:10.4172/2327-5162.1000270
- (18) O.Faehnle, "Process optimization in optical fabrication", SPIE Journal on Optical Engineering 0001;55(3):035106. doi:10.1117/1.OE.55.3.035106., 2016
- (19) https://en.wikipedia.org/wiki/Heart_rate_variability
- (20) https://www.ans-analysis.com
- (21) M.Gorsolke, «Das kleine VNS/HRV-Kompendium. Analyse und Therapie des Vegetativen Nervensystems. Liebenburg: Commit; 2010
- (22) Task Force of the European Society of Cardiology and the North American Society of Pacing and Electrophysiology (March 1996). "Heart rate variability: standards of measurement, physiological interpretation and clinical use". Circulation. 93 (5): 1043–65. doi:10.1161/01.cir.93.5.1043. PMID 8598068.

Hannō

Based on the method "Sei Ki Soho" by founder AKINOBU KISHI sensei and its continuation by KYOKO KISHI sensei

Research: Ken-Ki-Dan-hannō Procedere

- 剣 -Ken means Kendo,
- 気 -Ki means Seiki
- 壇 -Dan means "Estrade" the flat ground which is one step high or "Circles"
- 反応 Hanno means reaction

Please do not confuse our research project (= Hanno) with the pure Seiki treatment (= Ken-Ki-Dan). Our Hanno method is a research technique/ system that we use to examine sequences from the Seiki method and the essence of Gyoki and Seiki in general.

Besides that, Hanno is also used to test various measuring instruments for their suitability for Seiki.

Download Link:

Full journal scientific paper entitled

Hanno: experimental investigation of Gyoki impacting on the human heart rate variability and the autonomic nervous system

www.vidan.ch/news

This peer reviewed paper reports on an interdisciplinary research project carried out by myself and Dr. Oliver Fähnle, an applied optics phycisist.

If you are interested in this interdisciplinary research project, please contact us:

Corresponding authors:

- *Vidan Damljanovic, KenKiDan Seiki Dojo, Hauptstrasse 34,9434 Au, Switzerland, head of physiotherapy and shiatsu practice,9434 Au, Switzerland, Tel: 0041765852217; E-mail: vidanseiki@gmail.com; Website: www.vidan.ch
- * Oliver Faehnle, KenKiDan Seiki Dojo, Hauptstrasse 34,9434 Au, Switzerland, Tel: +41 79 2634011; E-mail: olifaehnle@gmail.com

Copyright: © 2020 Damljanovic V, et al. This is an open-access article distributed under the terms of the Creative Commons Attribution License, which permits unrestricted use, distribution, and reproduction in any medium, provided the original author and source are credited.